



PRESSURE VALVES

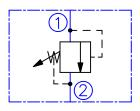
CONTENTS:	Page
Relief valves:	
RV06-2A	1/19
RV08-2A	. 2/19
RV22-2A	. 3/19
KPZ10/	. 4/19
KP-70/	
KP60/	
RM80	
Relief valve-prefill type:	
KPP10/8/19	89/19
Unloading relief valve:	
KPR-10/P	10/19
Relief reducing valve:	
KRT10P/	11/19
Pressure reducing valve:	
PRV10-3A	12/19
"OVERCENTER" valve with internal pilot operation:	
OWCE/L	13/19
Pressure sequence valves:	
PSV10-3A	14/19
PSV10-3D	15/19
PSV10-3H	16/19
Piloted logic valve:	
PLV10-SA	17/19
Two pump "Hi-Low" unloading valves:	
UVP-NG10 - flangeable CETOP5 (NG10)	.18/19
UVP	19/19

A screw-in , cartridge-style , direct-acting , poppet-type , hydraulic relief valve intended for lower flow circuits requiring low internal leakage.

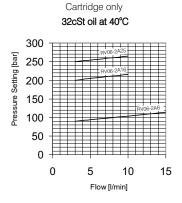
OPERATION

The RV06-2A blocks flow from 1 to 2 until sufficient pressure is present at 1 to force the spring-opposed poppet from its seat.

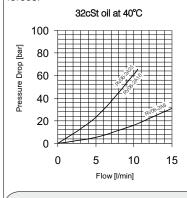
SYMBOL



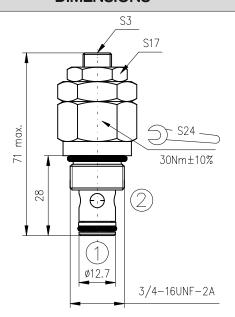
PERFORMANCE



The Performance Chart illustrates flow handling capacity at max. setting for each spring range option. Pressure rise will vary with spring (range) and with setting within range due to flow forces.



DIMENSIONS



ORDERING CODE

RV06-2A

Relief valve

Pressure adjustment range:

0...90bar - 8

20...200bar - 16

30...250bar - 25

Seals: Buna N - N Viton V - V

TECHNICAL DATA

	Operating pressure		250bar
W	Pressure adjustment range:	RV06-2A8	090 bar
•		RV06-2A16	20200 bar
		RV06-2A25	30250 bar
	Rated flow - See Performance Chart		
	Internal leakage:		0,25cc/min
			at 200bar
	Working liquid-hydraulic oils with char -viscosity -degree of filtration -temperature	acteristics:	10400 cSt 0,025 mm -20+80°C
	Cavity: See "Cavities and bodies" bro	shure	CC06-2

We reserve the right to change specifications without notice.

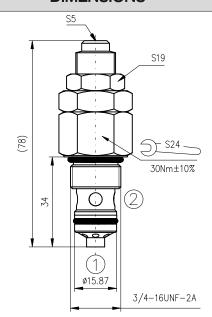
www.caproni.bg

A screw-in , cartridge-style , direct-acting , poppet-type , hydraulic relief valve intended for lower flow circuits requiring low internal leakage.

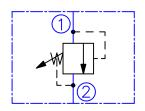
OPERATION

The RV08-2A blocks flow from 1 to 2 until sufficient pressure is present at 1 to force the spring-opposed poppet from its seat.

DIMENSIONS

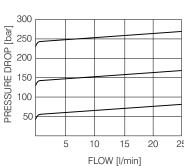


SYMBOL



PERFORMANCE

Cartridge only 32cSt oil at 40°C



The Performance Chart illustrates flow handling capacity at max. setting for each spring range option. Pressure rise will vary with spring (range) and with setting within range due to flow forces.

ORDERING CODE

RV08-2A

Relief valve

Pressure adjustment range:

10...80bar - **8**

40...160bar - **16** 80...250bar - **25**

Seals: Buna N - N

Viton V - V

TECHNICAL DATA

	Operating pressure		250bar
	Pressure adjustment range:	RV08-2A8	1080 bar
7		RV08-2A16	40160 bar
1		RV08-2A25	80250 bar
25	Rated flow - See Performance Chart		
	Internal leakage:		0,25cc/minute
			at 200bar max. to
s			75% of nominal setting
	Working liquid-hydraulic oils with chara	acteristics:	
h	-viscosity		10400 cSt
	-degree of filtration		0,025 mm
	-temperature		-20+80°C
	Cavity: See "Cavities and bodies" bros	hure	CC08-2

We reserve the right to change specifications without notice.

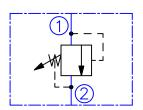
www.caproni.bg

A screw-in, cartridge-style, direct-acting, poppet-type, hydraulic relief valve intended for medium flow circuits requiring low internal leakage.

OPERATION

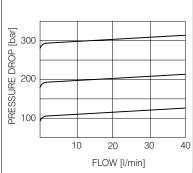
The RV22-2A blocks flow from 1 to 2 until sufficient pressure is present at 1 to force the spring-opposed poppet from its seat.

SYMBOL



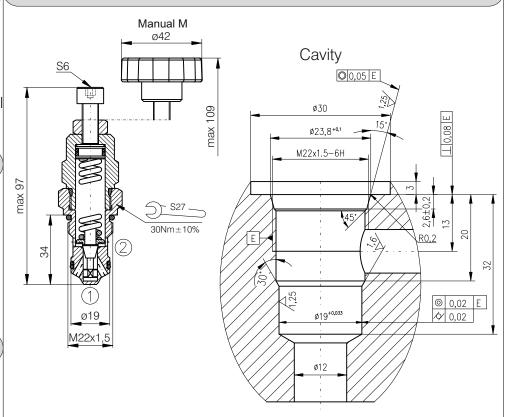
PERFORMANCE

Cartridge only 32cSt oil at 40°C

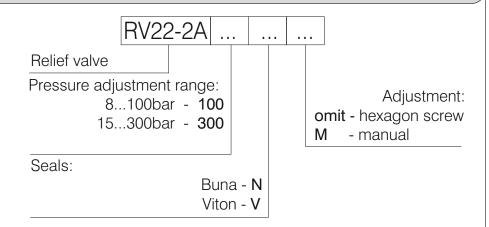


The Performance Chart illustrates flow handling capacity at max. setting for each spring range option. Pressure rise will vary with spring (range) and with setting within range due to flow forces.

DIMENSIONS



ORDERING CODE



TECHNICAL DATA

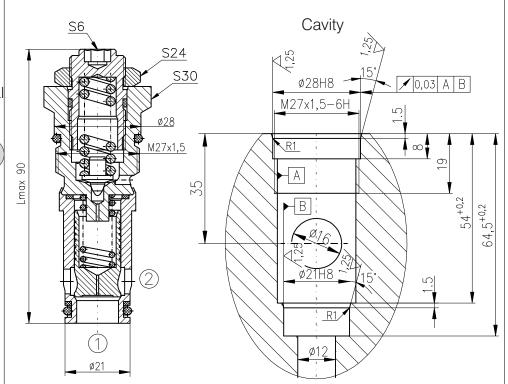
FLOW [I/MIN]			
	Pressure adjustment range:	RV22-2A100	8100 bar
he Performance Chart illustrates		RV22-2A300	15300 bar
ow handling capacity at max. etting for each spring range	Rated flow - See Performance Chart		
ption. Pressure rise will vary with			
pring (range) and with setting	Working liquid-hydraulic oils with characteristics:		
ithin range due to flow forces.	-viscosity		10400 cSt
	-degree of filtration		0,025 mm
	-temperature		-20+80°C
We reserve the right to change specifications without notice. www.caproni.bg			(PV-1-Mar 2021)

A screw-in , cartridge-style , pilot-acting , poppet-type , hydraulic relief valve intended for high flow circuits requiring low internal leakage.

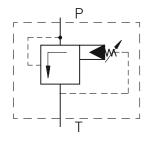
OPERATION

The KPZ10/... blocks flow from 1 to 2 until sufficient pressure is present at 1 to force the spring-opposed poppet from its seat.

DIMENSIONS



SYMBOL



ORDERING CODE



5...100bar - **10** 15...200bar - **20** 20...320bar - **32**

TECHNICAL DATA

Operating pressure		320bar
Pressure adjustment range:	KPZ10/10	5100 bar
	KPZ10/20	15200 bar
	KPZ10/32	20320 bar
Rated flow		160l/min
Working liquid-hydraulic oils with charac	teristics:	
-viscosity		10400 cSt
-degree of filtration		0,025 mm
-temperature		-20+80°C

We reserve the right to change specifications without notice.

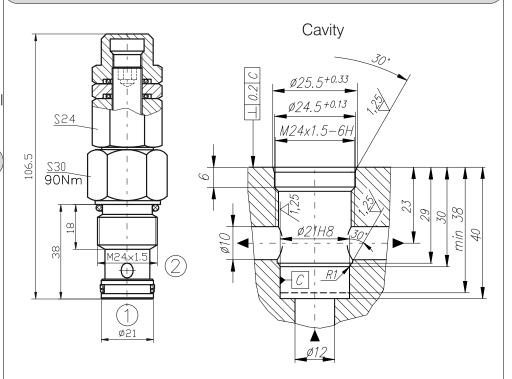
www.caproni.bg

A screw-in, cartridge-style, pilot-acting, poppet-type, hydraulic relief valve intended for medium flow circuits requiring low internal leakage.

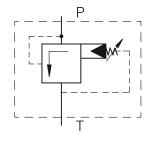
OPERATION

The KP-70/... blocks flow from 1 to 2 until sufficient pressure is present at 1 to force the spring-opposed poppet from its seat.

DIMENSIONS



SYMBOL



ORDERING CODE



Pressure adjustment range:

15...200bar - **02** 30...320bar - **01**

TECHNICAL DATA

Operating pressure		320bar
Pressure adjustment range:	KP-70/01	30320 bar
	KP-70/02	15200 bar
Rated flow		70l/min
Working liquid-hydraulic oils with characteristics:		
-viscosity		10400 cSt
-degree of filtration		0,025 mm
-temperature		-20+80℃

We reserve the right to change specifications without notice.

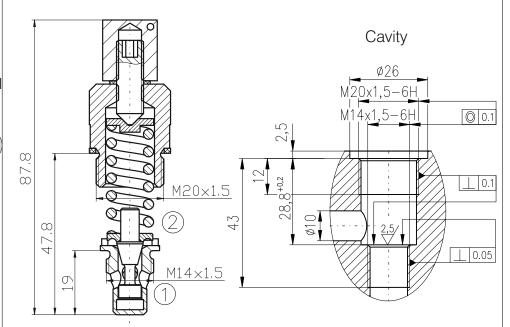
www.caproni.bg

A screw-in , cartridge-style , direct-acting , poppet-type , hydraulic relief valve intended for medium flow circuits requiring low internal leakage.

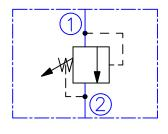
OPERATION

The KP60/... blocks flow from 1 to 2 until sufficient pressure is present at 1 to force the spring-opposed poppet from its seat.

DIMENSIONS



SYMBOL



ORDERING CODE



96...210bar - **01** 211...320bar - **02**

30...100 - **03**

TECHNICAL DATA

Pressure adjustment range:	KP60/01	96210 bar
	KP60/02	210320 bar
	KP60/03	30100 bar
Rated flow		60l/min
Working liquid-hydraulic oils with chara -viscosity -degree of filtration -temperature	acteristics:	10400 cSt 0,025 mm -20+80°C

We reserve the right to change specifications without notice.

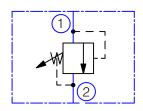
www.caproni.bg

A screw-in , cartridge-style , direct-acting , differential area operated-type , hydraulic relief valve intended for high flow circuits requiring low internal leakage.

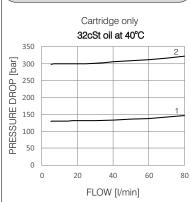
OPERATION

The RM80... blocks flow from 1 to 2 until sufficient pressure is present at 1 to force the spring-opposed poppet from its seat.

SYMBOL

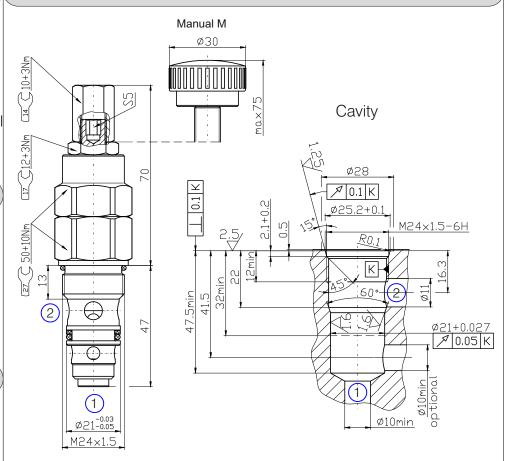


PERFORMANCE

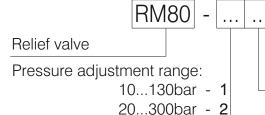


The Performance Chart illustrates flow handling capacity at max. setting for each spring range option. Pressure rise will vary with spring (range) and with setting within range due to flow forces.

DIMENSIONS



ORDERING CODE



Adjustment: omit - hexagon screw **M** - manual

TECHNICAL DATA

U			
	Pressure adjustment range:	RM80-1	10130 bar
		RM80-2	20300 bar
	Rated flow - See Performance Chart		80l/min
•	Working liquid-hydraulic oils with characte	eristics:	
_	-viscosity		10400 cSt
1	-degree of filtration		0,025 mm
	-temperature		-20+80°C
	•		

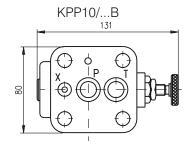
We reserve the right to change specifications without notice.

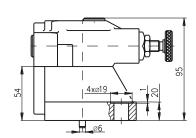
www.caproni.bg

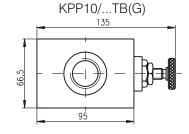
- ✓ Pressure relief valvesprefill type for plate mounting-KPP10/...B, KPPE10/...B-...
- ✓ Pressure relief valvesprefill type for pipe and plate mounting with pilot operation-KPP10/...B , KPP...10/...TB(G).
- ✓ Pressure relief valvesprefill type for pipe and plate mounting with pilot solenoid operation - KPPE10/...B-..., KPPE...10/...TB(G)-...
- ✓ The pressure relief valve protects the hydraulic drives of overloading or damaging by limiting or maintaining a constant pressure. There is a possibility for pressure range adjustment and they allow such an action even during work.

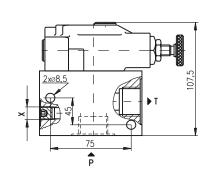
The unloading relief valve can be used when the system pressure is required to be automatically unloaded at reaching the adjusted pressure.

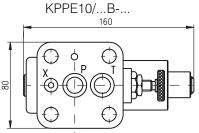
DIMENSIONS

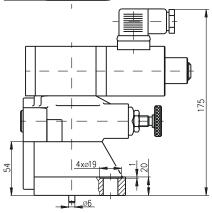


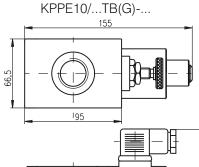


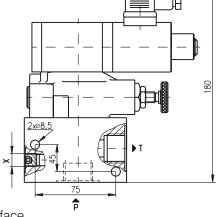


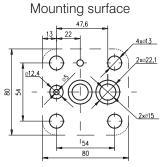












We reserve the right to change specifications without notice.

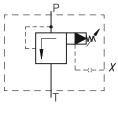
www.caproni.bg



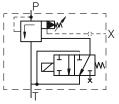
RELIEF VALVE-PREFILL TYPE

KPP...10/...

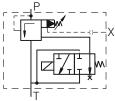
SYMBOL



KPP10/...B KPP10/...TB



KPPE10/...B-NO KPPE10/...TB-NO (normally open)



KPPE10/...B-NZ KPPE10/...TB-NZ (normally closed)

ORDERING CODE

KPP ... 10 / ... - ... - ...

Relief valve prefill type

Type of control:

pilot operated -omit pilot solenoid operated -E

Nominal bore 10mm.

Rated pressure: up to 100 bar.-10

up to 200 bar.-20

up to 320 bar.-32

Modification: for plate mounting -B for pipe mounting(metric threads M27x2 for P & T line and M12x1,5 for X line) -TB for pipe mounting(GAS threads G3/4" for P&T line and G1/4" for X line -TB(G)

Type of control valve:

solenoid valve normally open solenoid valve normally closed -NZ

Supply voltage: 12VDC -12

24VDC -24

110VAC -110 220VAC -220

TECHNICAL DATA

Weight KPP10/E	2,890 kg
KPPE10/B	4,600 kg
KPP10/TE	4,490 kg
KPPE10/TB	6,200 kg
Max. pressure	320 bar
Rated flow ($\Delta p=2.5$ bar.)	160 l/min
Adjustment of pressur	e range:
KPP10/10B, KPP10/10TB(G)	4100 bar
KPP10/20B, KPP10/20TB(G)	10200 bar
KPP10/32B, KPP10/32TB(G)	20320 bar
KPPE10/10B, KPPE10/10TB(G)	4100 bar
KPPE10/20B, KPPE10/20TB(G)	10200 bar
KPPE10/32B, KPPE10/32TB(G)	20320 bar

Working liquid-hydraulic oils with characteristics:

-viscosity 10...400 cSt -degree of filtration 0,025 mm -temperature -20...+80°C

We reserve the right to change specifications without notice.

www.caproni.bg



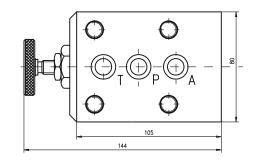
UNLOADING RELIEF VALVE

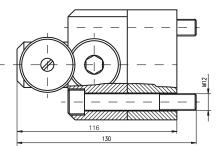
DESCRIPTION

- ✓ Unloading relief valves for plate mounting-KPR-10/...P
- ✓ Unloading relief valves are designed to switch on or switch off automatically the pump in the hydraulic system, depending on the pressure range at the pressure line (at the point after the check valve).

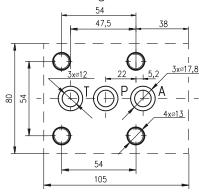
DIMENSIONS

KPR10/...P

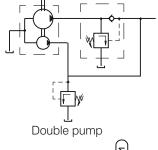


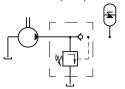


Mounting surface



APPLICATIONS





Single pump / accumulator system

ORDERING CODE

KPR

Unloading relief valve

Nominal bore 10mm.

Rated pressure:

up to 63 bar.-6,3

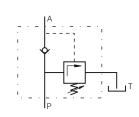
10

up to 160 bar.-16

Valve position - at line P

SYMBOL

TECHNICAL DATA



Weight		5,440 kg
Max. unloading pressure	KPR-10/6,3P	63 bar
	KPR-10/16P	160 bar
Rated flow ($\Delta p=2,5$ bar.)		40 l/min

Working liquid-hydraulic oils with characteristics:

-viscosity 10...400 cSt -degree of filtration 0,025 mm -temperature -20...+80°C

We reserve the right to change specifications without notice.

www.caproni.bg



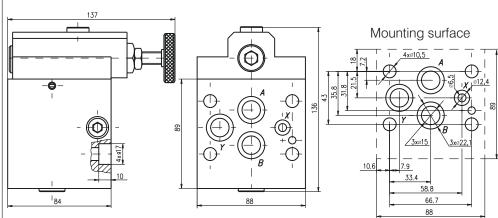
RELIEF REDUCING VALVE

KRT10P/...

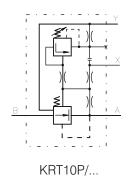
DESCRIPTION

- ✓ Pressure reducing valves for plate mounting-KRT10P/...
- ✓ The pressure reducing valves are used to limit the pressure in the separate sections of the hydraulic systems where constant pressure is achieved (at element outlet) lower than the inlet pressure and independent of its changing.

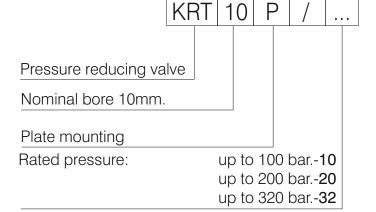
DIMENSIONS



SYMBOL



ORDERING CODE



TEC	CHC	ICAL	DA	ſΑ

Weight	5,470 kg	
Max. Pressure	320 bar	
Rated flow ($\Delta p=2,5$ bar.)	60 I/min	
Adjustment of pressure redu	cing range:	
KRT10P/10 Pr(A>Y)	12100	
Pr(B>A)	8100	
KRT10P/20 Pr(A>Y)	15200	
Pr(B>A)	8200	
KRT10P/32 Pr(A>Y)	18320	
Pr(B>A)	8320	
Working liquid-hydraulic oils with characteristics:		
-viscosity	10400 cSt	
-degree of filtration	0,025 mm	
-temperature	-20+80°C	

We reserve the right to change specifications without notice.

www.caproni.bg

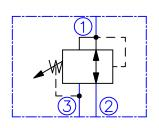
A screw-in , cartridge-style , direct-acting , spool-type , hydraulic pressure reducing/relieving valve with internal pilot and internal spring chamber drain , design to act as a pressure-regulating device.

OPERATION

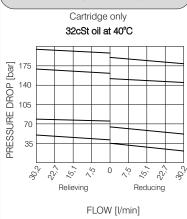
In its steady state, the PRV10-3A allows flow to pass bidirectionally from 2 to 1, with the spring chamber constantly drained at 3.

On attainment of a predetermined pressure at 1, the cartridge shifts to restrict input flow at 2, thereby regulating pressure at 1. In this mode, the valve will also relieve 1 to 3 at approximately 10 bar over the reducing setting.

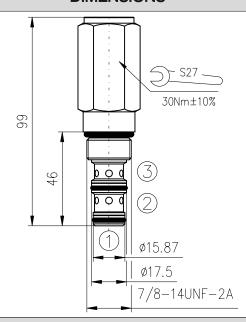
SYMBOL




PERFORMANCE



DIMENSIONS



ORDERING CODE



Pressure reducing valve

Pressure reducing range:

Seals:

10...30bar - 1

15...60bar - 2

25...100bar - 3

40...140bar - 4

Buna N - N

Viton V - V

TECHNICAL DATA

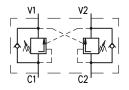
	Operating pressure		210bar
	Pressure reducing range:	PRV10-3A1	1030 bar
1		PRV10-3A2	1560 bar
		PRV10-3A3	25100 bar
		PRV10-3A4	40140 bar
7	Rated flow - See Performance Chart		
	Internal leakage:		0,25cc/minute
			at 200bar max. to
			75% of nominal setting
	Working liquid-hydraulic oils with chara	acteristics:	
	-viscosity		10400 cSt
	-degree of filtration		0,025 mm
Ş	-temperature		-20+80°C
	Cavity: See "Cavities and bodies" bros	hure	CC10-3

We reserve the right to change specifications without notice.

www.caproni.bg

- ✓ "OVERCENTER" valves with internal pilot operation for pipe mounting-OWC-...E/L...
- ✓ The "OVERCENTER" valves are designed to control moving loads and to prevent loads from running ahead of pump. They lock the load at any position without drift and protect of overloading and thermal expansion by open center control valves.

SYMBOL

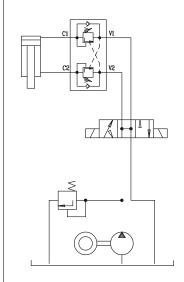


OWC-DE/L...

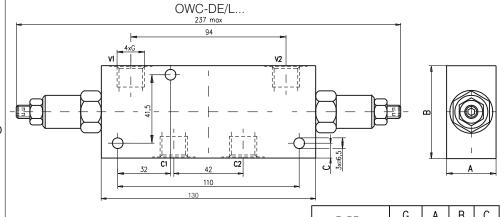


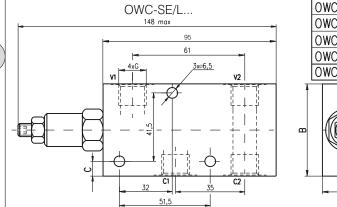
OWC-SE/L...

APPLICATIONS



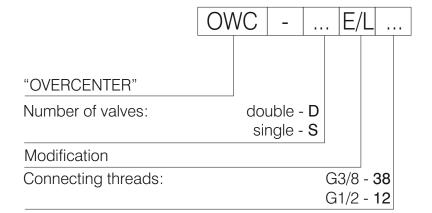
DIMENSIONS





	TYPF	٥	Α	ם		
				mm		
	OWC-DE/L38	G3/8"	30	56	9	
	OWC-DE/L12		38	65	13,5	
	OWC-SE/L38	G3/8"	30	56	9	
	OWC-SE/L12		38	65	13,5	
	OWC-SE/L14	G1/4"	30	56	9	
0						
1						

ORDERING CODE



TECHNICAL DATA

Pressure adjustment range		40250 bar		
Rated flow	Rated flow for all types			
Pressure ratio P _w /P _P (work/pilot)	4/1			
Working liquid-hydraulic oils with ch				
-viscosity	10400 cSt			
-degree of filtration	0,025 mm			
-temperature		-20+80°C		

We reserve the right to change specifications without notice.

www.caproni.bg

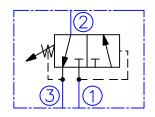
A screw-in , cartridge-style , direct-acting , spool-type , hydraulic sequence valve with internal pilot and internal spring chamber drain , design to direct flow to a secondary circuit once a pre-determined pressure level is attained in the primary circuit.

OPERATION

In its steady state, the PSV10-3A blocks flow at 1, while allowing flow to pass from 2 to 3.

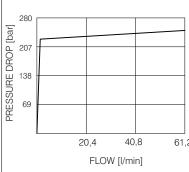
On attainment of a predetermined pressure at 1, the cartridge shifts to open 1 to 2.

SYMBOL

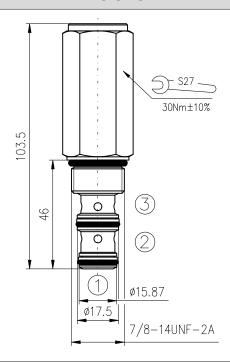


PERFORMANCE

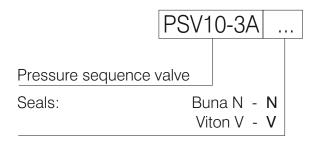
Cartridge only
32cSt oil at 40°C



DIMENSIONS



ORDERING CODE



TECHNICAL DATA

	Operating pressure	200bar
۱ ا	Pressure sequence range:	35200 bar
1	Rated flow - See Performance Chart	
	Internal leakage 1 to 2:	82cc/minute
$\ $		max. to 85% of
		nominal setting
	Working liquid-hydraulic oils with characteristics:	
] .2	-viscosity	10400 cSt
,_	-degree of filtration	0,025 mm
	-temperature	-20+80°C
	Cavity: See "Cavities and bodies" broshure	CC10-3

We reserve the right to change specifications without notice.

www.caproni.bg

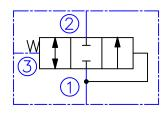
A screw-in , cartridge-style , direct-acting , spool-type , hydraulic sequence valve with internal pilot and spring chamber drain , design to direct flow to a secondary circuit once a predetermined pressure level is attained in the primary circuit.

OPERATION

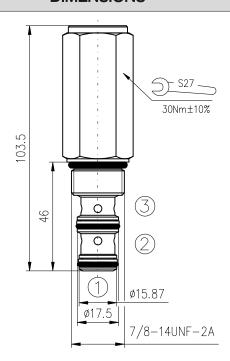
In its steady state, the PSV10-3D blocks flow passage from 1 to 2. When the pressure force in 1 exceeds the spring force the valve allows flow to pass from 1 to 2.

At pressure supply in 3 the PSV10-3D opens 2 to 1 flow path bidirectionally.

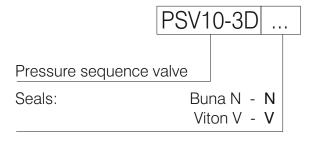
SYMBOL



DIMENSIONS



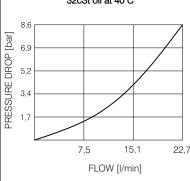
ORDERING CODE



PERFORMANCE

Cartridge only

1 to 2 (fully open) 32cSt oil at 40°C



TECHNICAL DATA

	Operating pressure	200bar
	Pressure sequence range:	35200 bar
	Rated flow - See Performance Chart	
1	Internal leakage 1 to 2:	82cc/minute
		max. to 85% of
		nominal setting
	Working liquid-hydraulic oils with characteristics:	
	-viscosity	10400 cSt
	-degree of filtration	0,025 mm
] 2,7	-temperature	-20+80°C
	Cavity: See "Cavities and bodies" broshure	CC10-3

We reserve the right to change specifications without notice.

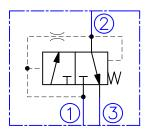
www.caproni.bg

A screw-in , cartridge-style , direct-acting , spool-type , hydraulic sequence valve with internal pilot and spring chamber drain , design to direct flow to a secondary circuit once a predetermined pressure level is attained in the primary circuit.

OPERATION

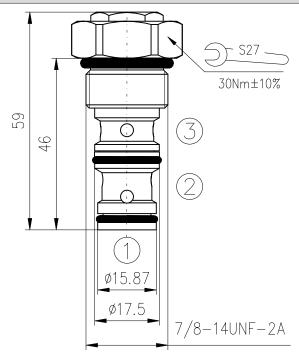
In its steady state, the PSV10-3H allows flow passage from 2 to 3. When the pressure force in 1 exceeds the spring force the spool shifts to open 1 to 2 flow path.

SYMBOL

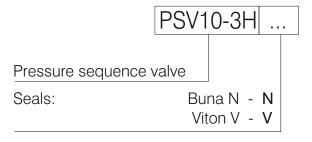


PERFORMANCE

DIMENSIONS



ORDERING CODE



TECHNICAL DATA

		0.	HAD A	10L		Ra
		Cartric	lge only			
			fully ope oil at 40°0			Int
	6					
oar]	5					W
7) PC	4					
E DR	3					
PRESSURE DROP [bar]	2					
PRES	1					Ca
ш.	0					
	0	5	10	15	20	
		FLC)W [l/mir	1]		

Operating pressure	200bar
Standard spring setting:	15 bar
Rated flow - See Performance Chart	
Internal leakage 1 to 2:	max. 82cc/minute
Working liquid-hydraulic oils with characteristics:	
-viscosity	10400 cSt
-degree of filtration	0,025 mm
-temperature	-20+80°C
Cavity: See "Cavities and bodies" broshure	CC10-3

We reserve the right to change specifications without notice.

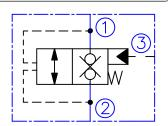
www.caproni.bg

A spool-type, screw-in, cartridge-style, hydraulic directional element, with multi function potential when used with other directional, pressure or flow control devices.

OPERATION

The PLV10-SA is a springbased poppet valve which will block 1 to 2 or 2 to 1 until pressure at 1 or 2 exceeds the cumulative pressure at 3 and bias spring. with no pressure at 3 flow will be allowed from 1 to 2 or 2 to 1 once the bias spring force is overcome with pressure at 1 or 2. When the element is in closed state, the ratio of areas 1 and 2 is 1:1, and the ratio of areas 1 or 2 to 3 is 1:2.

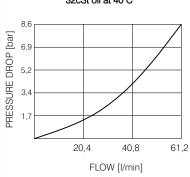
SYMBOL



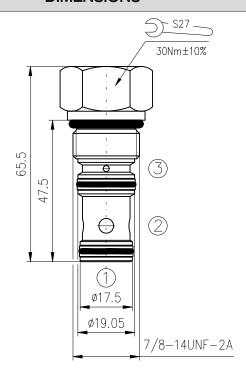
PERFORMANCE

Cartridge only

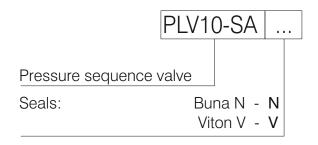
1 to 2 or 2 to 1 (fully open) 32cSt oil at 40°C



DIMENSIONS



ORDERING CODE



TECHNICAL DATA

\	Operating pressure	350bar
)	Rated flow - See Performance Chart	
	Internal leakage:	0,2cc/minute
		max. at 240bar
	Bias Spring Pressure	11bar
ĺ	Working liquid-hydraulic oils with characteristics:	
	-viscosity	10400 cSt
	-degree of filtration	0,025 mm
	-temperature	-20+80°C
	Cavity: See "Cavities and bodies" broshure	CC10-S3

We reserve the right to change specifications without notice.

www.caproni.bg

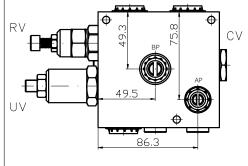
UVP-NG10

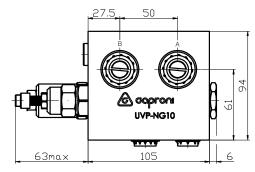


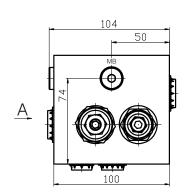
DESCRIPTION

The valve is used in hydraulic systems with 2 parallel working pumps in order to unload the higher flow pump (BP) to the tank when the adjusted pressure of unloading valve is reached. Then the actuator works with the lower flow pump (AP) at higher pressure. The valve is designed for direct flange mounting of solenoid valve CETOP5 (NG10).

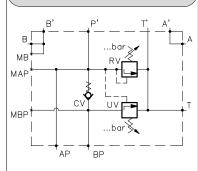
DIMENSIONS

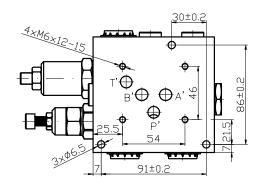


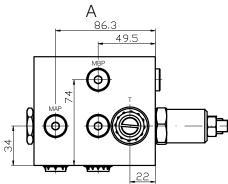




SYMBOL







PERFORMANCE

30cSt oil at 50°C BP A,E BP T BP T O 10 20 30 40 50 60 70 80 Q, I/min

TECHNICAL DATA

Pressure range:	BP	3070 bar
	AP	30300 bar
Max. flow:	AP	20 l/min
	BP	55 l/min
	Т	70 l/min
Port threads:	AP	G3/8"
	BP	G1/2"
	T , A , B	G3/4"
	M	G1/4"
Weight		7,4kg

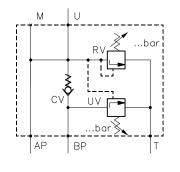
We reserve the right to change specifications without notice.

www.caproni.bg

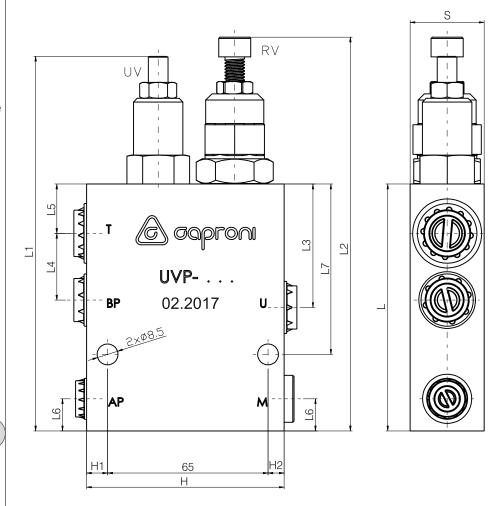


The valve is used in hydraulic systems with 2 parallel working pumps in order to unload the higher flow pump (BP) to the tank when the adjusted pressure of unloading valve is reached. Then the actuator works with the lower flow pump (AP) at higher pressure.

SYMBOL



DIMENSIONS



Type	Dimensions[mm]											
	٦	L1	L2	L3	L4	L5	L6	L7	I	H1	H2	S
UVP-3/8	100	151	162	46,5	27	20	13	69	80	8,5	6,5	30
UVP-1/2	100	163	160	54	34	18	12	73	94	21	8	35

TECHNICAL DATA

Pressure range:		BP	3080 bar
		AP	30300 bar
Max. flow:	UVP-3/8 (UVP-1/2)	AP	20I/min (30I/min)
		BP	30 l/min (50l/min)
		Τ	45 l/min (75l/min)
Port threads:	UVP-3/8 (UVP-1/2)	AP	G1/4" (G3/8")
		BP	G3/8" (G1/2")
		U	G3/8" (G1/2")
		Τ	G1/2" (G3/4")
		М	G1/4"
Weight	UVP-3/8 (UVP-1/2)		1,8kg(2,5kg)

We reserve the right to change specifications without notice.

www.caproni.bg



BULGARIA, 6100 KAZANLAK, 45 STOLETOV STR.

TEL.:+359/431/62 229, +359/431/6132,

FAX:+359/431/62 230, +359/431/63 134

E-MAIL:CAPRONI@CAPRONI.BG, WEB:HTTP://WWW.CAPRONI.BG